LOW-FLOW HYDRAULIC PRESSURE REGULATOR



Gas • Liquid

DiaphragmPiston

Self-Venting

Non-Venting

Max Inlet: 690 bar (10,000 psi)

Max Outlet: 690 bar (10,000 psi)

Cv 0.06



INTRODUCING THE HYD690...

The HYD690 has been designed as an economical and compact alternative to the HYD691, yet still incorporates all of the key features of the larger regulator. It is a self-relieving with a segregated captured vent as standard.

It is perfectly equipped to provide the ultimate protection against the harsh service encountered on hydraulic services. When it is time for servicing, this be done easily from the spring section.

Typical applications include wellhead logic and control systems, valve test rigs and liquid sampling.

SPECIFICATION

Max. Rated Inlet Pressure	690 bar (10,000 psi)
Outlet Ranges	Up to 690 bar (10,000 psi)
Design Proof Pressure	150% max. working pressure
Seat Leakage	In accordance with ANSI/FCI 70-3
Weight	2.5kg (5.5lbs)

Note: Pressure regulator rating may be limited by connection type, Cv and/or seat material. Contact the office for specific pressure requirements

STANDARD MATERIALS OF CONSTRUCTION

PART	MATERIALS
Body and Bonnet	ASTM A479 316/316L Stainless Steel (UNS S31600/S31603) Approx. Temperatures: -196°C to 538°C
Main Valve	Elgiloy® (UNS R30003) Approx. Temperatures: -196°C to 450°C
Seat	Tecasint Approx. Temperatures: -196°C to 250°C
Piston	ASTM A479 316/316L Stainless Steel
Handwheel	Nylon
O-Rings	NBR N70 (Nitrile Buna N) Approx. Temperatures: -30°C to 120°C FKM/FPM (Viton) Approx. Temperatures: -20°C to 200°C
Loading Spring	Silicon Chrome Wire

For the full list of material temperature ranges, please visit www.pressure-tech.com.

Note: Temperature details are provided as nominal values for guidance purposes only. No warranty is made, expressed or implied. Contact the office for specific temperature requirements.

FEATURES AND BENEFITS

ECONOMICAL

All of the great features of our HYD691, but with a lower cost price.

SEGREGATED **CAPTURED VENT**

> Prevents deterioration to loading mechanism and allows media to be piped off to return tank.

3 COMPACT

Perfect for when installation space is restricted.

MAIN VALVE CARTRIDGE DESIGN

> Easy and convenient to service.

NOTE: Product availability and specifications contained herein are subject to change without notice. Consult local distributor or factory for potential revisions and/or service related issues. Pressure Tech Ltd support with product selection recommendations only - it is the users responsibility to ensure the product is suitable for their specific application requirements





PRESSURE TECH LTD

Unit 24, Graphite Way, Hadfield, Glossop, Derbyshire, UK, SK13 1QH

+44 (0)1457 899 307

E sales@pressure-tech.com W www.pressure-tech.com

LOW-FLOW HYDRAULIC PRESSURE REGULATOR



Gas • Liquid

DiaphragmPiston

Self-Venting

Non-Venting

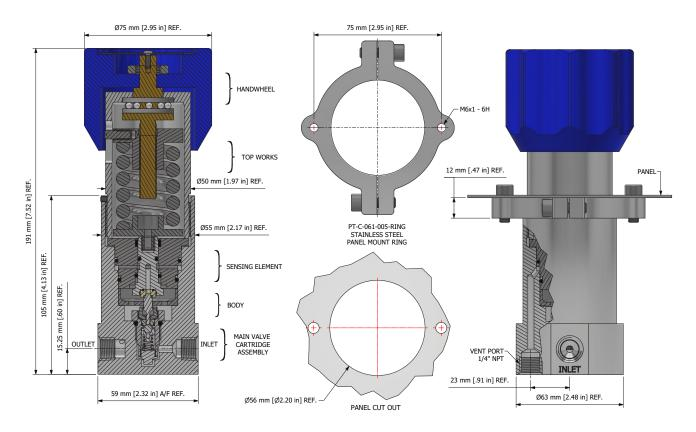
Max Inlet: 690 bar (10,000 psi)

Max Outlet: 690 bar (10,000 psi)

Cv 0.06

DRAWINGS AND INSTALLATION DIMENSIONS

Dimensions shown for 1/4" NPT option - please contact the office for additional connections options.



Note:

All gauge ports are 1/4" NPT as standard.

NOTE: Product availability and specifications contained herein are subject to change without notice. Consult local distributor or factory for potential revisions and/or service related issues. Pressure Tech Ltd support with product selection recommendations only - it is the users responsibility to ensure the product is suitable for their specific application requirements.



PRESSURE TECH LTD

Unit 24, Graphite Way, Hadfield, Glossop, Derbyshire, UK, SK13 1QH

+44 (0)1457 899 307

sales@pressure-tech.com W www.pressure-tech.com

LOW-FLOW HYDRAULIC PRESSURE REGULATOR



Gas • Liquid

Diaphragm • Piston





Non-Venting

Max Inlet: 690 bar (10,000 psi)

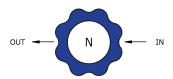
Max Outlet: 690 bar (10,000 psi)

Cv 0.06

FLOW CURVE

Please contact the office for further information.

PORTING CONFIGURATIONS



NOTE: Product availability and specifications contained herein are subject to change without notice. Consult local distributor or factory for potential revisions and/or service related issues. Pressure Tech Ltd support with product selection recommendations only - it is the users responsibility to ensure the product is suitable for their specific application requirements.





E sales@pressure-tech.com W www.pressure-tech.com

LOW-FLOW HYDRAULIC PRESSURE REGULATOR



Gas Liquid

DiaphragmPiston

Self-Venting

Non-Venting

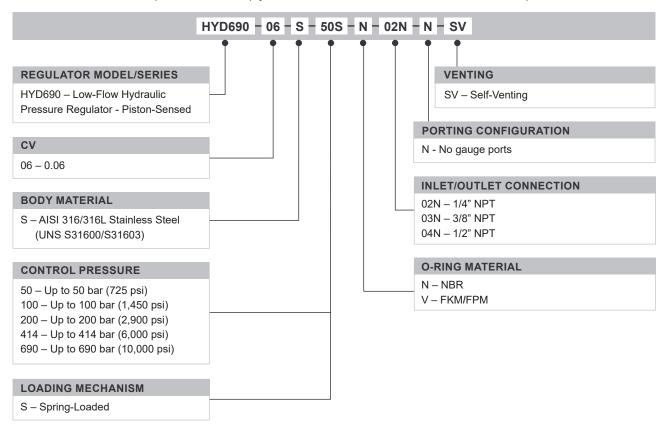
Max Inlet: 690 bar (10,000 psi)

Max Outlet: 690 bar (10,000 psi)

Cv 0.06

ORDERING INFORMATION

To build a Pressure Tech part number, simply combine the characters identified below in sequence:



	PART NUMBER	DESCRIPTION	
Service Kit	SRK-HYD690	Various options available	
Panel Mounting Ring	PT-C-061-005-RING	Stainless Steel panel mount ring	

NOTE: Product availability and specifications contained herein are subject to change without notice. Consult local distributor or factory for potential revisions and/or service related issues. Pressure Tech Ltd support with product selection recommendations only - it is the users responsibility to ensure the product is suitable for their specific application requirements.





PRESSURE TECH LTD

Unit 24, Graphite Way, Hadfield, Glossop, Derbyshire, UK, SK13 1QH

- +44 (0)1457 899 307
- E sales@pressure-tech.com W www.pressure-tech.com

